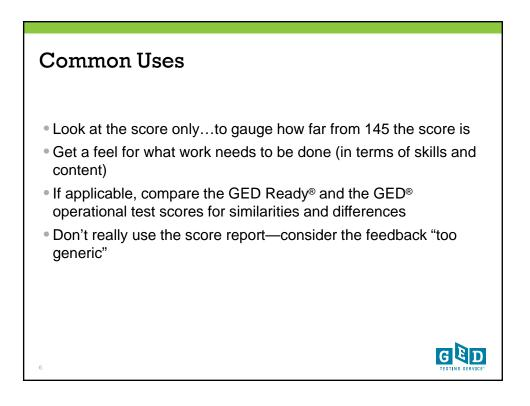
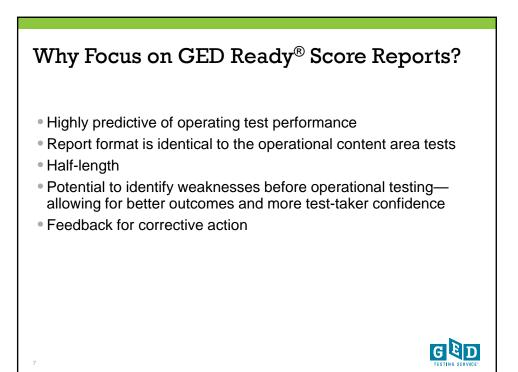
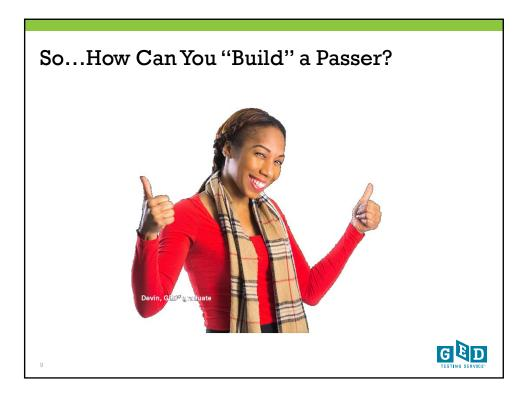


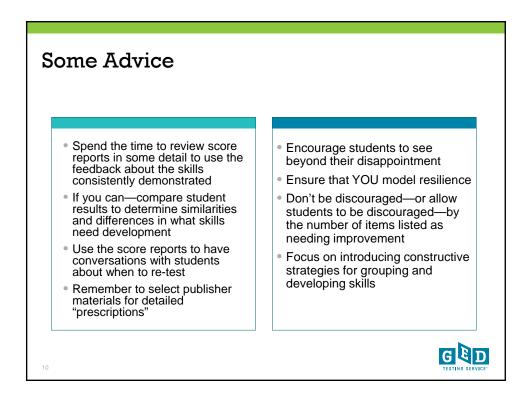
	GED Ready* - Reasoning Through	Ver ver ver Language Arts
How And When	My Score: 139 Too cuose to call, There Deler constration How I Can Score Higher	
Do <u>YOU</u> Use	Reading for Meaning Sall You Can Ingrove	Publisher Ibudy Racommendations <b>Q</b>
Score Reports?	Analysis how details develop the main idea (Scample; causes, reasons)     Analysis how the organization of a persignaph or passage suppor the author's close     Analysis in the state of the surflow's purpose when it is or is not stated	
	Hodostand how the use of words, phrases, or figurative language influences the author's intent     Mailer influences should plate, sequence of events, characters, settings, and does     The heap of events/confluent/section2014	р 
5 GED TESTING SERVICE	41117	

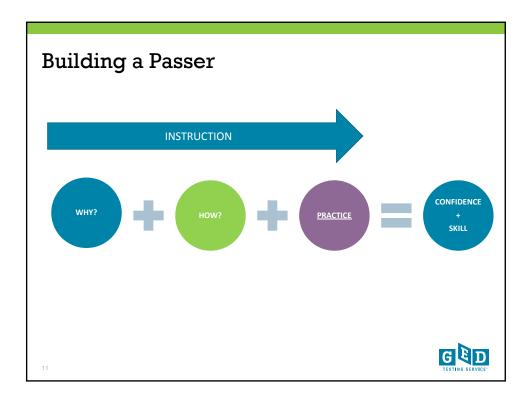


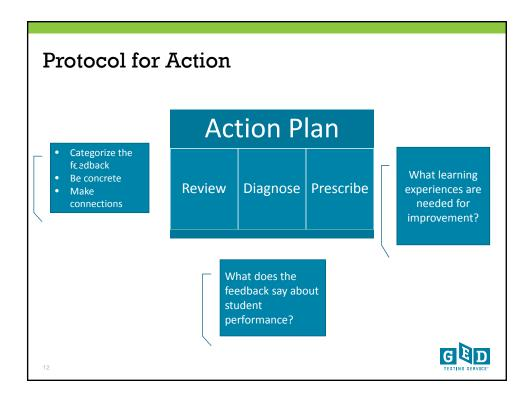


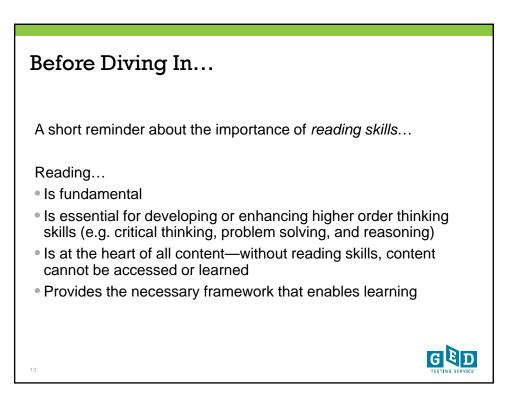
FEATURE	GED <sup>®</sup> TEST	GED READY <sup>®</sup> PRACTICE TEST
My Score	Indicates if a test-taker passed, passed with honors, or scored below passing.	Indicates if a test-taker is likely to pass, too close to call, or not likely to pass the $\text{GED}^{\mathbb{B}}$ test.
How I Can Score Higher	Shows the skills a test-taker needs to work on before trying again. Includes a personalized study plan with pages and chapters to review in popular study materials.	Shows the skills a test-taker needs to work on before taking the GED <sup>®</sup> test. Includes a personalized study plan with pages and chapters to review in popular study materials.
What My Score Means	Explains what skills the student successfully demonstrated on the GED <sup>®</sup> test	Explains what skills the student successfully demonstrated on the GED Ready <sup>®</sup> practice test.
Review My Written Answers	Available for the RLA test subject. Shows the students' scores for their responses and the skills they need to work on to score higher. Not available for Science, Social Studies, or Math subjects.	Displays the test-taker's written responses to extended response items. Educators can use the constructed response scoring tools to give test-takers feedback on their responses.

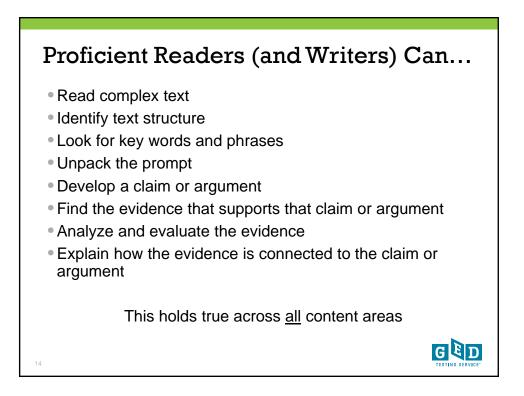




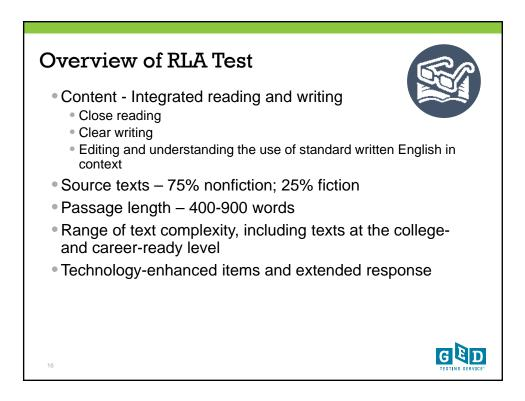








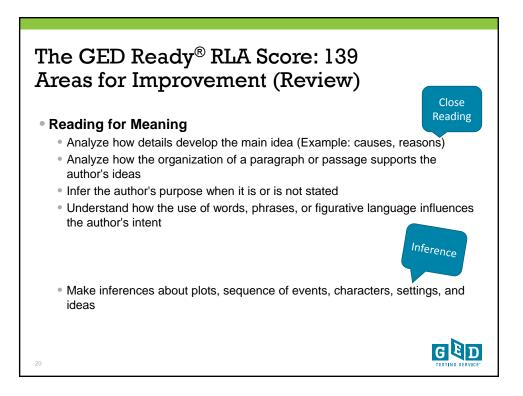


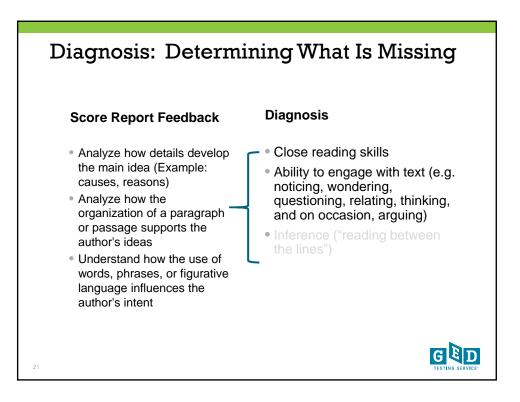


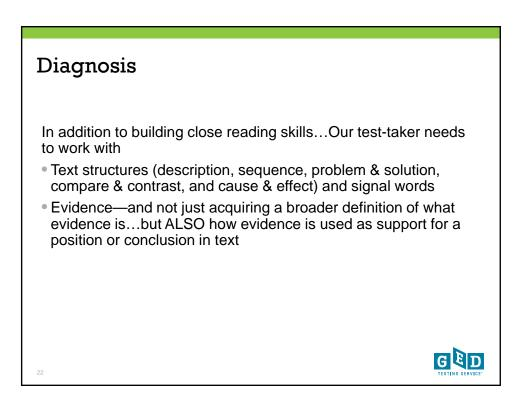
GED Re	ady® Score Rep	ort: Yellow Zon	e Alert
	GED Ready <sup>®</sup> - Reasoning Through L	holoo soon feront anguage Arts	
	My Score: 139 TOO CLOSE TO CALL		
	How I Can Score Higher		
	Reading for Meaning		
	Tkill You Can Improve	Publisher Study Recommendations 9	
	<ul> <li>Analyze how details develop the main idea (Example: causes, reasons)</li> </ul>	Select your study material from the dropdown above to get study recommendations	
	<ul> <li>Analyze how the organization of a paragraph or passage supports the author's ideas</li> </ul>		
	-Infer the author's purpose when it is or is not stated		
	<ul> <li>Understand how the use of words, phrases, or figurative language influences the author's intent</li> </ul>		
	•Make inferences about plots, sequence of events, characters,		
	settings, and ideas		

	MyGED® : Score Report
Skill You Can Improve	Publisher Study Recommendations
Analyze how an author uses rhetorical technic imagery, irony, analogies, repetition, qualifying	
Identifying and Creating Argument	Is
Skin You Can Improve	Publisher Study Recommendations <b>O</b>
Understand main ideas and details	
Determine the main idea	
· Identify the relationship between the main ide	ea and details
·Identify evidence used to support a claim or c	onclusion
Additional Skills to Work On Scoring into the Green Zone on the	e GED Ready <sup>®</sup> practice test shows that you are likely to pass the
	o the Green Zone, consider doing the following:
	ellow Zones and apply them to texts at a challenging level of complexity, such as Zora God, Martin Luther King Jr.'s Letter from Birmingham Jail, and Euclid's Element, with a Toward School Sc
<ul> <li>Make generalizations or hypotheses based</li> <li>Determine the author's point of view or purp</li> </ul>	
<ul> <li>Analyze how an author uses rhetorical tech</li> </ul>	
Correct errors with frequently confused wor	ds
Develop the following additional chille.	

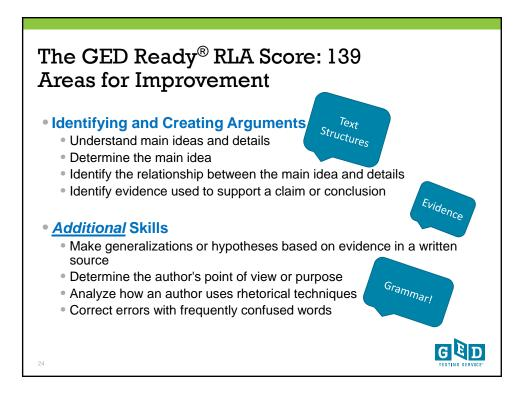


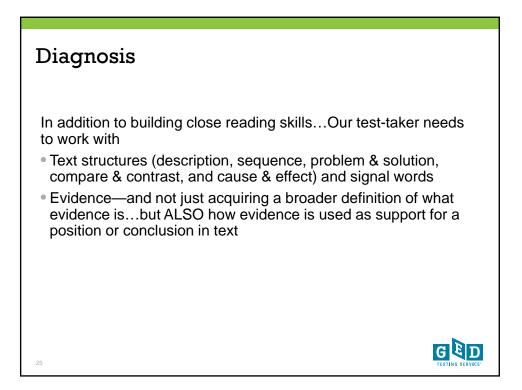


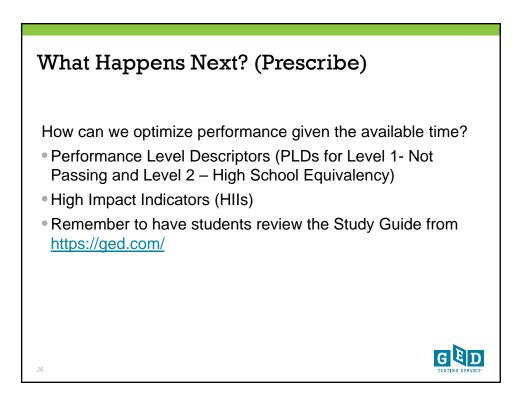





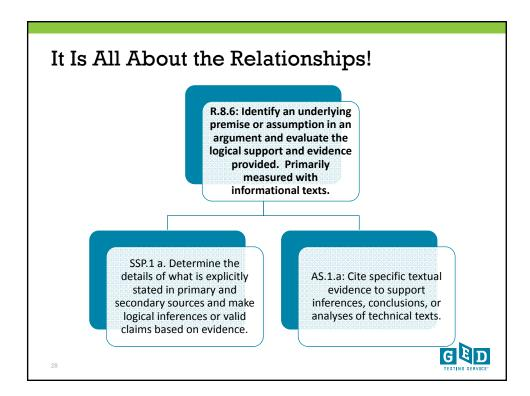


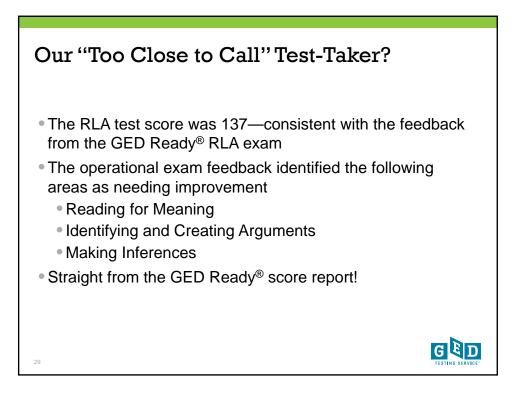




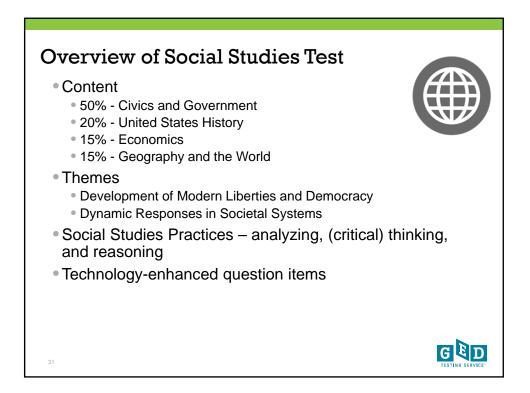










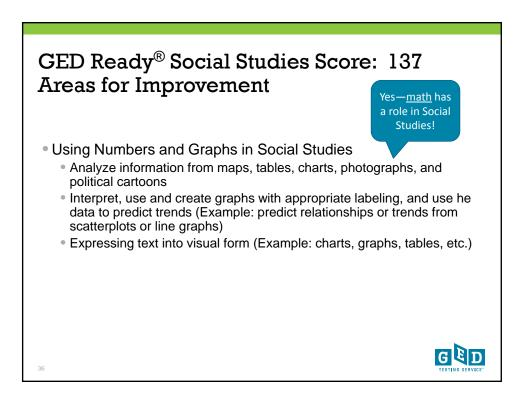


GED Ready <sup>®</sup> - Social Studies		
$\bigcirc$		
My Score: 137 TOO CLOSE TO CALL		
Test Date: 02/08/2018		
(Humilden Aren Histor		1
How I Can Score Higher		
How I Can Score Higher		
How I can score Higher		
How I Can Score Higner		
	Publisher Study Recommendations <b>O</b>	•
Reading for Meaning in Social Studies	Publisher Study Recommendations <b>O</b> Select your study material from the dropdown above to get study recommendations	
Reading for Meaning in Social Studies	Select your study material from the dropdown above to get study	

2018	MyGED® : Score Report
Skill You Can Improve	Publisher Study Recommendations
Determine which evidence supports an inference	
<ul> <li>Identify bias and propaganda (Example: appealing to a specific group's emotions)</li> </ul>	
Analyze cause-and-effect relationships	
<ul> <li>Describe the connections between people, places, environments processes, and events</li> </ul>	s,
Using Numbers and Graphs in Social Studies	
Skill You Can Improve	Publisher Study Recommendations O
<ul> <li>Analyze information from maps, tables, charts, photographs, and</li> </ul>	4
political cartoons	•
political cartoons Interpret, use and create graphs with appropriate labeling, and u the data to predict trends (Example: predict relationships or trend from scatterplots or line graphs)	ISO
Interpret, use and create graphs with appropriate labeling, and u the data to predict trends (Example: predict relationships or trend	ise Is
Interpret, use and create graphs with appropriate labeling, and u the data to predict trends (Example: predict relationships or trend from scatterplots or line graphs)     Expressing text into visual form (Example: charts, graphs, tables	ise Is
Interpret, use and create graphs with appropriate labeling, and ut the data to predict trends (Example: predict relationships or trend from scatterplots or line graphs)     Expressing text into visual form (Example: charts, graphs, tables etc)     Additional Skills to Work On	ise ts s
Interpret, use and create graphs with appropriate labeling, and u     the data to predict trends (Example: predict relationships or trend     from scatterplots or line graphs)     Expressing text into visual form (Example: charts, graphs, tables     etc.)     Additional Skills to Work On     Scoring into the Green Zone on the GED Ready <sup>®</sup> GED <sup>®</sup> test. In order to progress into the Green Zone Zone Zone Zone Zone Zone Zone Z	ise ts s

7/6/2018	MvGED0 : Score Report
110/2010	Determine the central ideas or information of a primary or secondary source document
	Determine the meaning of words and phrases used in a social studies context
	Determine the difference between fact and opinion in a primary or secondary source document
	Pull specific evidence from a document or other source to support inferences or analyses of given processes, events, or concepts
	Describe people, places, environments, processes, and events, and the connections between and among them
	Analyze cause-and-effect relationships, including those with multiple factors
•	Analyze numerical and technical materials (for example, charts, research data) and written materials on a common topic
	Analyze information presented visually, for example, in maps, tables, charts, photographs, political cartoons, etc.
•	Put numerical information found in a written source into tables, graphs and charts, and express numerical information in words
•	Interpret, use and create graphs with appropriate labeling, and use the data to predict trends
•	Show how dependent and independent variables are represented on a graph. Analyze and communicate how the variables are related to each other
•	Recognize the difference between when one event or action causes another and when two or more events or actions are correlated with each other
	Calculate the mean, median, mode, and range of a set of data
De	velop the following additional skills:
	Determine how authors reveal their points of view or purposes in historical documents
	Compare two sources on the same social studies topic, paying special attention to the differences between them
•	Put historical events in chronological order and understand the order of steps in social studies processes (for example, how a bill becomes a law)
	Compare different sets of social studies-related ideas and make judgments about how those ideas create meaning in different arguments Identify bias and propaganda
	Analyze how historical circumstances shape an author's point of view
	Please note that your projected score for Social Studies of the GED <sup>®</sup> test is valid for 60 days from the date you took Social Studies of GED Ready <sup>®</sup> . In addition, it assumes you took Social Studies of GED Ready <sup>®</sup> in one stitting, under timed conditions, with no breaks. The projected score is only an indication of your preparedness for the actual GED <sup>®</sup> test and does not guarantee that you will actually obtain the projected score or the GED <sup>®</sup> test. See My Scores, "Review My Written Answers" page for detailed descriptions of typical written answers to Extended Response tems that hould meet the passing standard. Although the study recores interfaced on the "How I Can Score Higher" page may aid you in preparing for the GED <sup>®</sup> test, tollowing these recommendations alone does not guarantee a positive result on the actual GED <sup>®</sup> test.



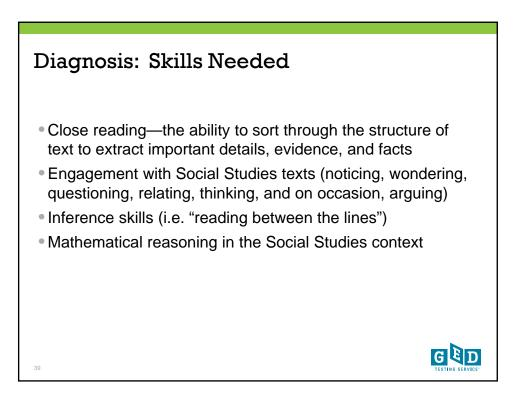


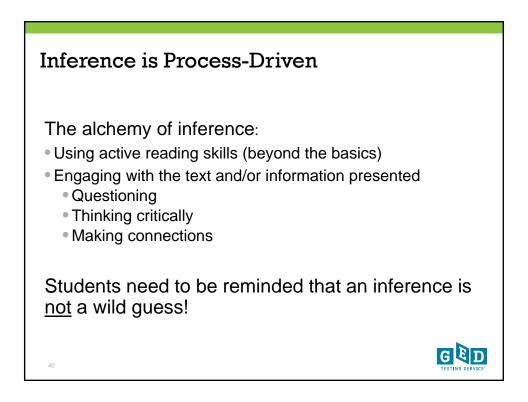
## Skills to Work On

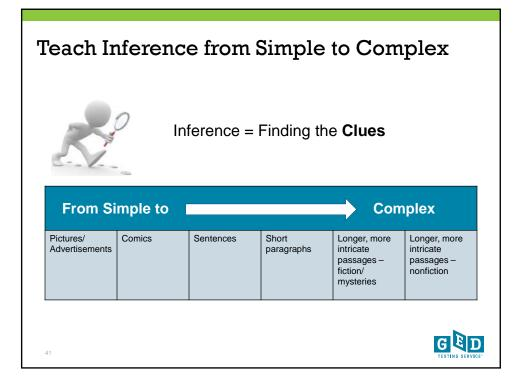
- Determine the clearly stated details in primary and secondary sources, and use this information to make **logical inferences** or valid claims
- Determine the central ideas or information of a primary or secondary source document
- Determine the meaning of words and phrases used in a social studies context
- Determine the **difference between fact and opinion** in a primary or secondary source document
- Pull **specific evidence** from a document or other source to support inferences or analyses of given processes, events, or concepts
- Describe people, places, environments, processes, and events, and the **connections** between and among them
- Analyze cause-and-effect relationships, including those with multiple factors
- Recognize the difference between when one event or action causes another and when two or more events or actions are correlated with each other

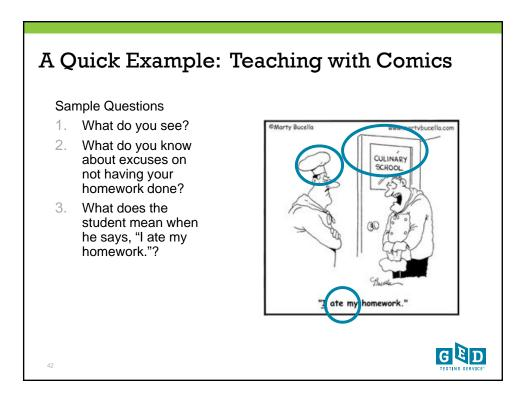


## <section-header><list-item><list-item><list-item><list-item><list-item><list-item><list-item><list-item><list-item>





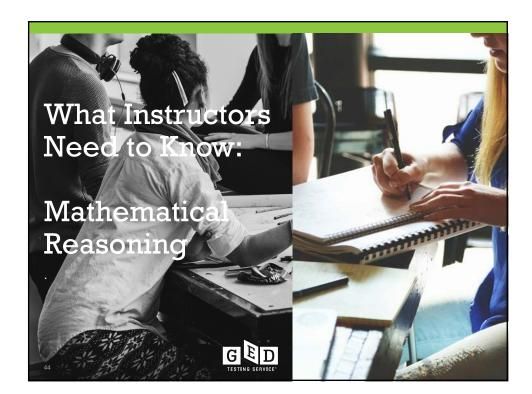


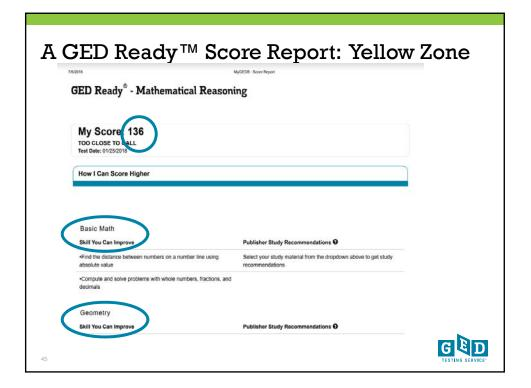


GED

## How Did Our Test-Taker Fare with Operational Testing?

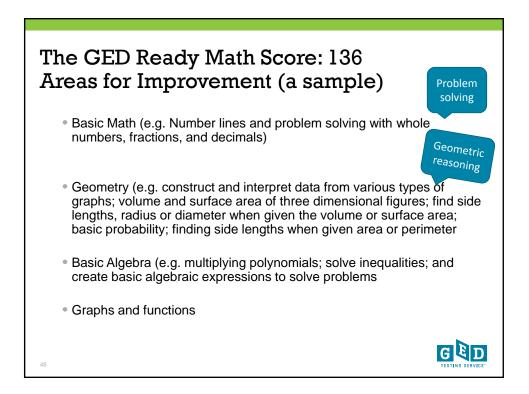
- GED<sup>®</sup> Social Studies test score: 134
- The operational exam feedback identified the following areas as needing improvement
  - Reading for Meaning in Social Studies
  - Analyzing Historical Events and Arguments in Social Studies
  - Using Numbers and Graphs in Social Studies
- Sound familiar? It should...

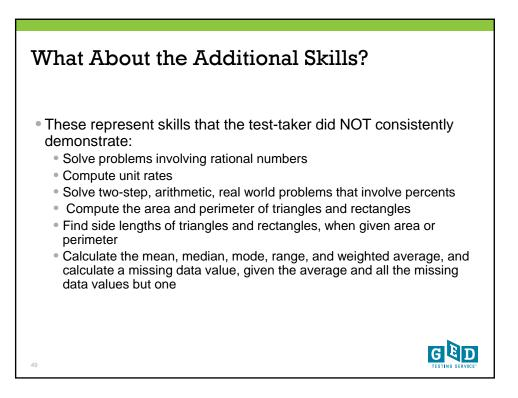


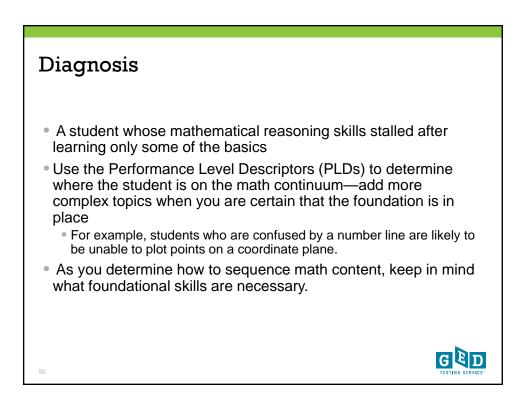


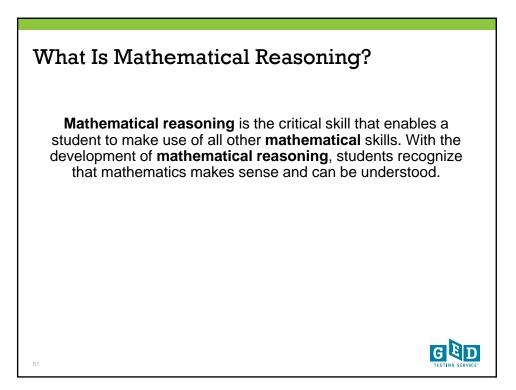
Skill You Can Improve		
onin rou oun improve	Publisher Study Recommendations	
<ul> <li>Construct, and explain data from bar graphs, circl plots, histograms, box plots, tables, scatter plots, a</li> </ul>		
<ul> <li>Find the volume and surface area of three-dimens (Examples: rectangular and right prisms, cylinders Find the side lengths, radius, or diameter of a three figure when given the volume or surface area</li> </ul>	, right pyramids).	
•Find the probability of one or more events happen	ning	
<ul> <li>Find the side lengths of triangles, rectangles, and given the area or perimeter</li> </ul>	polygons when	
Basic Algebra Skill You Can Improve	Publisher Study Recommendations <b>9</b>	
<ul> <li>Solve mequames and real-world problems that in graph the solutions</li> </ul>	volve them, and	
<ul> <li>Add, subtract, multiply, divide, and factor polynomi</li> <li>8) (x + 4); factor 3x<sup>2</sup> + 10x - 8]</li> </ul>	ials [Example: (x	
<ul> <li>Create algebraic expressions to represent probler word-to-symbol translations (Example: write an ine a word problem)</li> </ul>	quality to match	

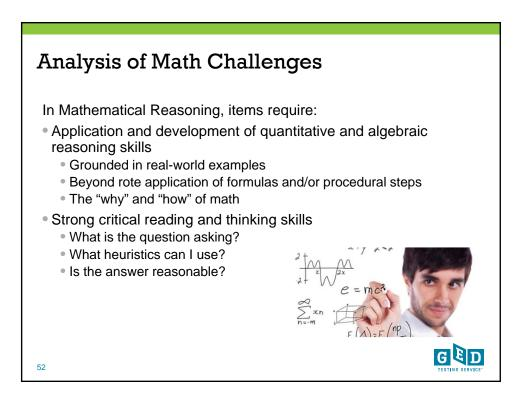
762018 MyGED8 : Score Report
Skill You Can Improve Publisher Study Recommendations
<ul> <li>Recognize a function in a table or graph by determining whether or not there is only one output value for each input value</li> </ul>
<ul> <li>Compare functions that are shown in different ways such as tables, graphs, descriptions, equations</li> </ul>
-Find the slope of a graph that is made from a problem situation
Additional Skills to Work On
Scoring into the Green Zone on the GED Ready <sup>®</sup> practice test shows that you are likely to pass the GED <sup>®</sup> test. In order to progress into the Green Zone, consider doing the following:
Strengthen the skills listed in the Red and Yellow Zones and apply them at a satisfactory level of proficiency, with a particular focus on improving the following Yell' course skills:
Compute with rational numbers
Compute with squares and square roots of positive, rational numbers
Solve problems involving rational numbers
Compute unit rates
<ul> <li>Solve two-step, arithmetic, real world problems that involve percents</li> </ul>
Compute the area and perimeter of triangles and rectangles
Find side lengths of triangles and rectangles, when given area or perimeter
Compute volume and surface area of rectangular prisms
Find height or side lengths of rectangular prisms, when given volume or surface area
Represent, display, and interpret categorical data in bar graphs and circle graphs
• Represent, display, and interpret data involving two variables in tables and the coordinate plane, including searcer plots and graphs
https://lapo.ged.com/sortabliscoreReportPeramReports
rapis happiged, componianis cone response resonance provide a second second second second second second second

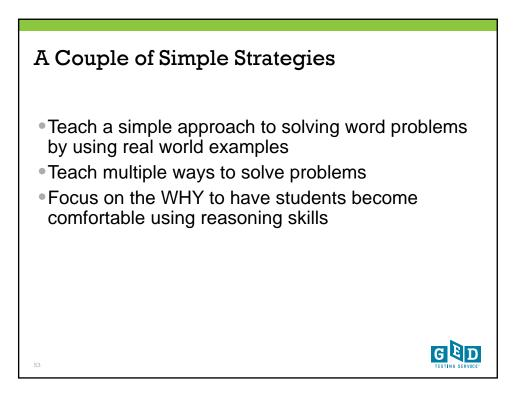




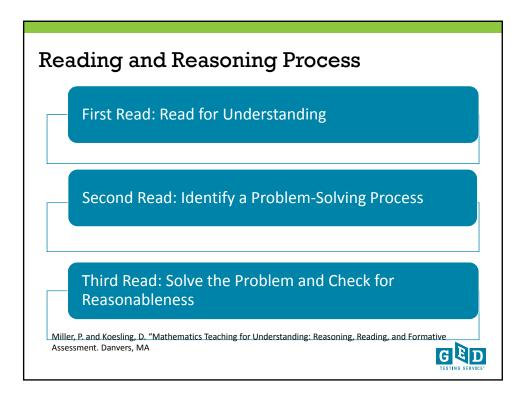


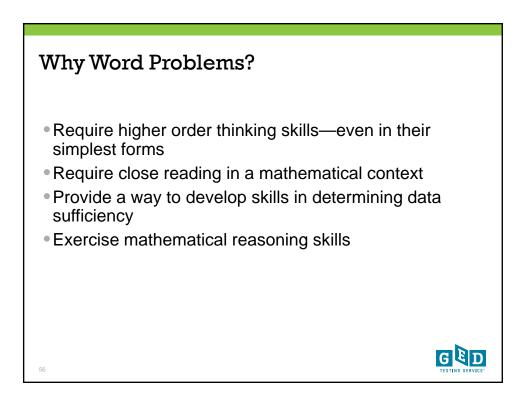


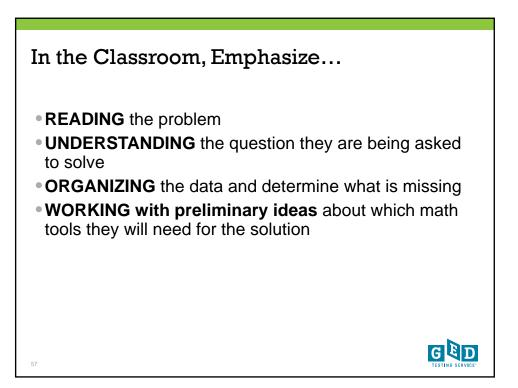


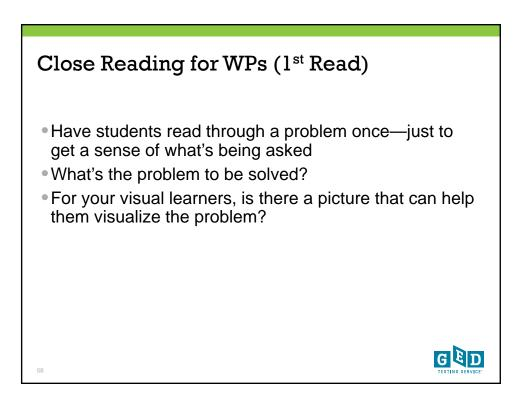


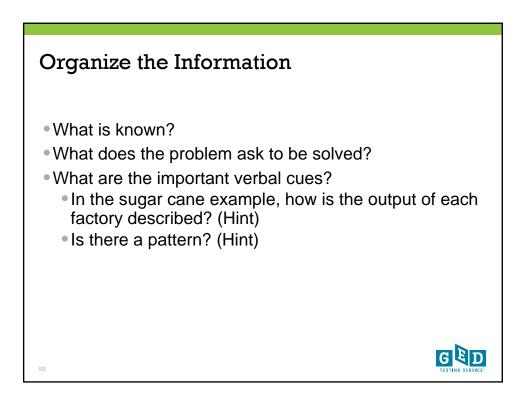


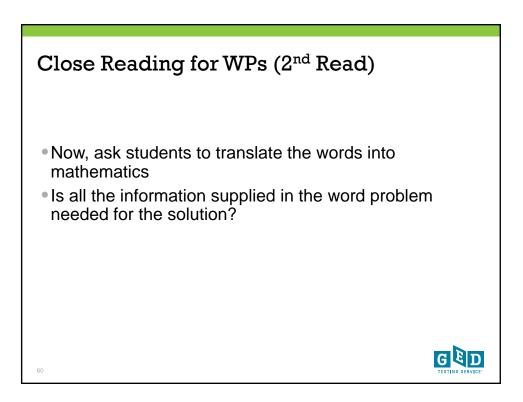




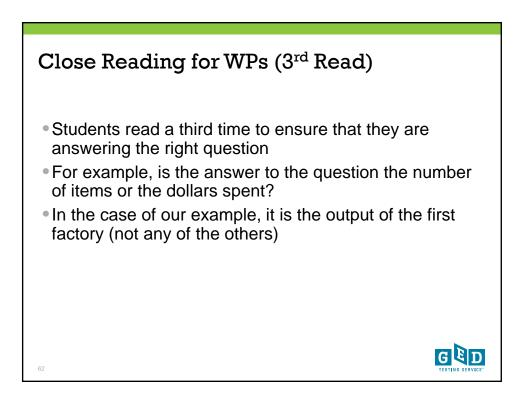


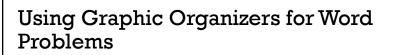






Finding the cues in te	xt
Words/Terms	Operations
Sum, plus, in addition to, total, and	Addition
Difference, minus, less than, fewer, left remaining	Subtraction
Product, times, each	Multiplication
Quotient, divided by, equal groups/parts/shares	Division
61	



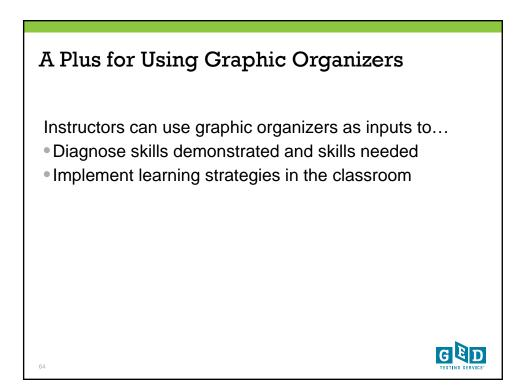


Graphic organizers allow students to:

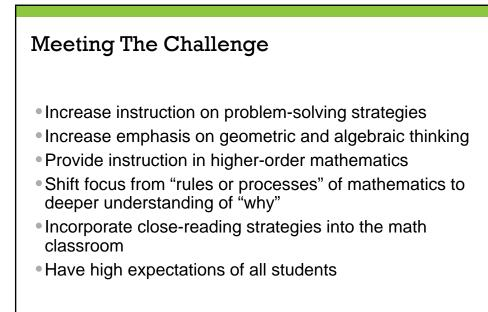
- sort information as essential or non-essential
- structure information and concepts
- identify relationships between concepts
- organize communication about an issue or problem
- utilize experiences as a starting point of the problemsolving process

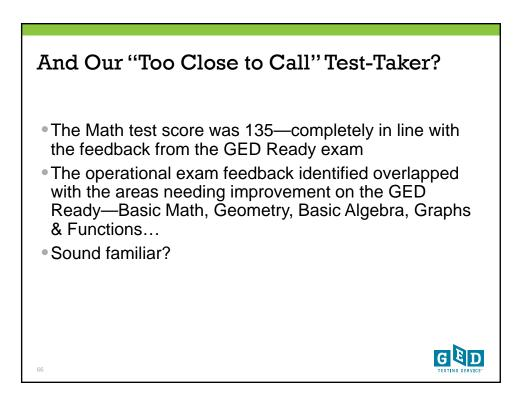
Zollman, 2011; 2009a; 2009b

GED

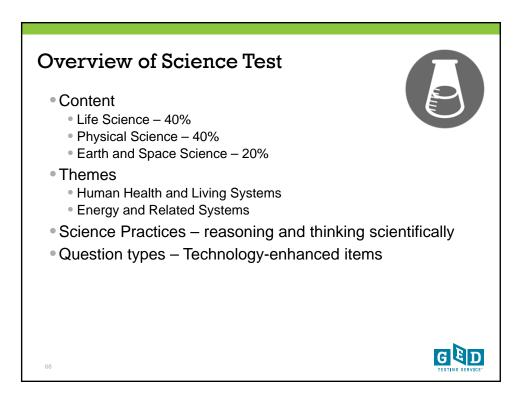


GED









GED Ready <sup>®</sup> - Science         My Score: 141         Too CLOSE TO CALL         Too CLOSE TO CALL         Tot Date: 04/122018         How I Can Score Higher         Reading for Meaning in Science         Skill You Can Improve       Publisher Study Recommendations <b>0</b> -Understand symbols, terms, and phrases in science       Select your study material from the dropdown above to get study recommendations         -Understand and explain information from science readings       Select your study material from the dropdown above to get study recommendations         Designing and Interpreting Science Experiments       Publisher Study Recommendations <b>0</b> Still You Can Improve       Publisher Study Recommendations <b>0</b>		MyGED® : Score Report	
Too CLOSE TO CALL         Text Date: 04/12/2018         How I Can Score Higher         Reading for Meaning in Science         Skill You Can Improve       Publisher Study Recommendations I         -Understand and explain information from science readings         -Understand and explain information from science Experiments         Skill You Can Improve       Publisher Study Recommendations I	GED Ready <sup>®</sup> - Science		
Too CLOSE TO CALL         Text Date: 04/12/2018         How I Can Score Higher         Reading for Meaning in Science         Skill You Can Improve       Publisher Study Recommendations I         -Understand and explain information from science readings         -Understand and explain information from science Experiments         Skill You Can Improve       Publisher Study Recommendations I			
Test Date: 04/12/2018         How I Can Score Higher         Reading for Meaning in Science         Skill You Can Improve       Publisher Study Recommendations O         *Understand and explain information from science readings         Understand and explain information from science readings         Designing and Interpreting Science Experiments         Skill You Can Improve         Publisher Study Recommendations O			
Reading for Meaning in Science         Skill You Can Improve       Publisher Study Recommendations •         •Understand sympose: earns, and phrases in science       Select your study material from the dropdown above to get study recommendations         •Understand and explain information from science readings       Designing and Interpreting Science Experiments         Skill You Can Improve       Publisher Study Recommendations •			
Reading for Meaning in Science         Skill You Can Improve       Publisher Study Recommendations •         •Understand sympose: earns, and phrases in science       Select your study material from the dropdown above to get study recommendations         •Understand and explain information from science readings       Designing and Interpreting Science Experiments         Skill You Can Improve       Publisher Study Recommendations •	How I Can Score Higher		
Skill You Can Improve     Publisher Study Recommendations O       •Understand sympose, terms, and phrases in science     Select your study material from the dropdown above to get study recommendations       •Understand and explain information from science readings     Designing and Interpreting Science Experiments       Skill You Can Improve     Publisher Study Recommendations O	now i can active nighter		
Skill You Can Improve     Publisher Study Recommendations O       •Understand sympose, terms, and phrases in science     Select your study material from the dropdown above to get study recommendations       •Understand and explain information from science readings     Designing and Interpreting Science Experiments       Skill You Can Improve     Publisher Study Recommendations O			
Skill You Can Improve     Publisher Study Recommendations O       •Understand sympose, terms, and phrases in science     Select your study material from the dropdown above to get study recommendations       •Understand and explain information from science readings     Designing and Interpreting Science Experiments       Skill You Can Improve     Publisher Study Recommendations O			
•Understand symbols, terms, and phrases in science     Select your study material from the dropdown above to get study recommendations       •Understand and explain information from science readings     Designing and Interpreting Science Experiments       Skill You Can Improve     Publisher Study Recommendations ①			
recommendations -Understand and explain information from science readings Designing and Interpreting Science Experiments Skill You Can Improve Publisher Study Recommendations ①			
Designing and Interpreting Science Experiments Skill You Can Improve Publisher Study Recommendations O	Skill You Can Improve		
Skill You Can Improve Publisher Study Recommendations 0	Skill You Can Improve	Select your study material from the dropdown above to get study	
	Skill You Can Improve •Understand sympose, terms, and phrases in science	Select your study material from the dropdown above to get study recommendations	
-Understand under physical and the office and processes	Skill You Can Improve -Understand sympose terms, and phrases in science -Understand and explain information from science reading	Select your study material from the dropdown above to get study recommendations	
	Skill You Can Improve -Understand sympose reme, and phrases in science -Understand and explain information from science reading Designing and Interpreting Science Experim	Select your study material from the dropdown above to get study recommendations	

118	MyGED® : Score Report
Skill You Can Improve	Publisher Study Recommendations
•Decide whether conclusions are supported by data	
•Make predictions based on data	
·ldentify and improve hypotheses for scientific investiga	ations
	Publisher Study Recommendations G
Skill You Can Improve •Use numbers or symbols for display assence information use chemical symbols for elements or provide a numeric from interpreting a graph or chart)	
Use numbers or symbols to display science information use chemical symbols for elements or provide a numeric	n (Examples:

