Welcome to the GED[®] Tuesdays for Teachers Webinar

- The webinar will start at 3:30 p.m. (EDT), 12:30 p.m. (PDT).
- If you have a technical question, please type it into the question panel.
- When you log on, check your audio to make sure your headphones are working properly. If you use your phone to call in, be sure to enter the appropriate codes.
 - If you do not hear anything during your audio test, look on the dashboard. Open the "audio" tab and select the option you prefer.
- You will not hear the presenters until 3:30 p.m. when the webinar goes live.
- Check the chat box to see any messages from the presenters.
- Thank you for joining us today.



Increase Student Scores and Engagement: GED Play and GED Flash

A Tuesdays for Teachers Webinar by the GED Testing Service[®] June 15, 2021



Weltome



Debi Faucette Senior Director





Karyn Crowe Ruiz
GED Instructor
Tulare Adult School

In this session, we will...

- Explore ways to keep students engaged in multiple instruction models
- Discuss ways to increase student engagement and student outcomes in multiple instruction models
- Take a "deep dive" into resources that can be used in multiple instruction models





























The New Normal: Virtual Face to Face Hybrid/Blended







- Engaging distance learning tools
- High quality content to supplement existing instruction
- Ability to track student time on task



Correctional Programs Have Additional Needs:

- Content that can be served offline
- Instruction for students in restricted areas
- Teacher support given widely varying levels of students





To address these needs, we've launched an instructional video program designed by Kaplan experts to enhance student performance on key GED measured skills.







Hours of video instruction covering all four GED test subjects.



Concepts align directly with the skills being evaluated on the GED test.



Top-Rated Instructors

Pre-recorded videos featuring experts at Kaplan.



Easy to Digest

Short, bite-sized lessons make sure students do not feel overwhelmed.



It's All in the Planning

- Set up your schedule
- Decide what to teach
- Determine how you will teach it
- Find resources necessary to teach it









Set the Schedule

- 1) All remote?
- 2) All in person?
- 3) Blended version

What's the Same?

What's Different?

Simplify and Slow Down



Determine How You Will Deliver the Instruction?





Identify Resources!











WHEN AND HOW STUDENTS ARE PLACED IN GED FLASH AND PLAY IN GED FLASH AND PLAY STUDENTS ARE PLACED WHEN AND HOW

CLASS PLACEMENT

WIOA Title I/EFLs, CASAS scores, and GLEs

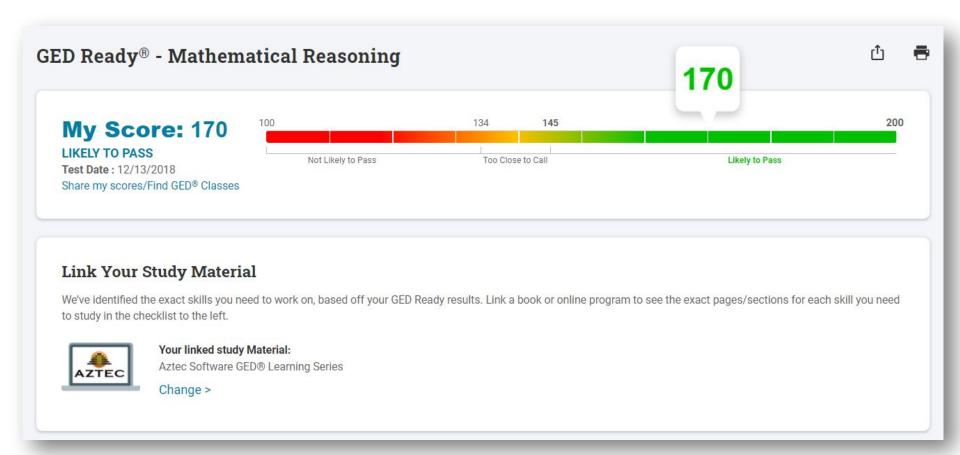


Grade Level Equivalents (GLEs) for CASAS Reading GOALS Score Ranges

	Educational Functioning Levels	Reading GOALS	Grade Level		
		Scale Score Ranges			
1	Beginning ABE Literacy	193 and below	1		
		194 - 203	2		
2	Beginning Basic Education	204 - 210	3		
		211 - 216	4		
3	Low Intermediate Basic Education	217 – 222	5		
		223 – 227	6		
4	High Intermediate Basic Education	228 - 232	7		
		233 - 238	8		
5	Low Adult Secondary Education	239 - 243	9		
		244 – 248	10		
6	High Adult Secondary Education	249 - 253	11		
		254 and above	12		

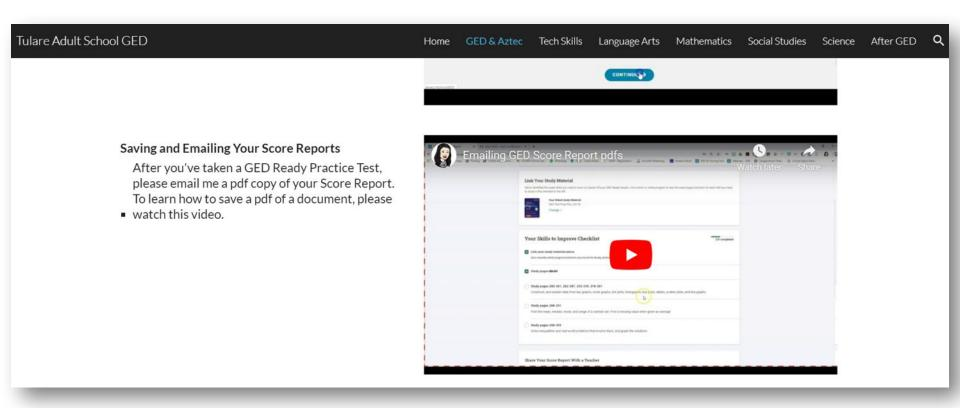


GED READY





GED READY SCORES





GED READY SCORES



- Not Likely to Pass Aztec coursework, textbooks
- Too Close to Call Aztec coursework, textbooks
- Likely to Pass
 - 150+ GED Flash and/or Play
 - 145-150 GED Flash/Play or lessons from the Score Report



GED PLAY: WHEN SHOULD IT BE IMPLEMENTED

- Direct Instruction
 - Before Instruction Anticipatory Set (in class or as homework)
 - After Direct Instruction Post-Instruction review (in class or as homework)
- Remote Instruction
 - Anticipatory Set
 - Post-Instruction
 - Gap Filler
 - Review
 - Refresh

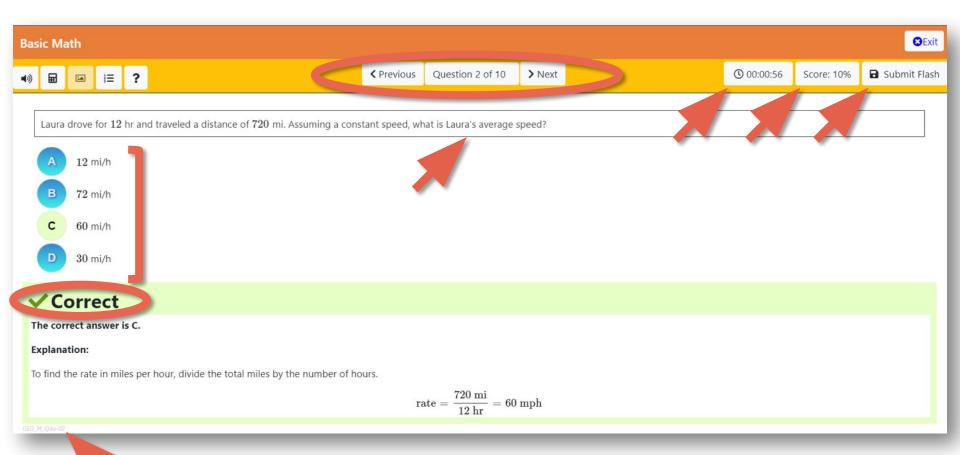




THE STUDENT VIEW OF GED FLASH

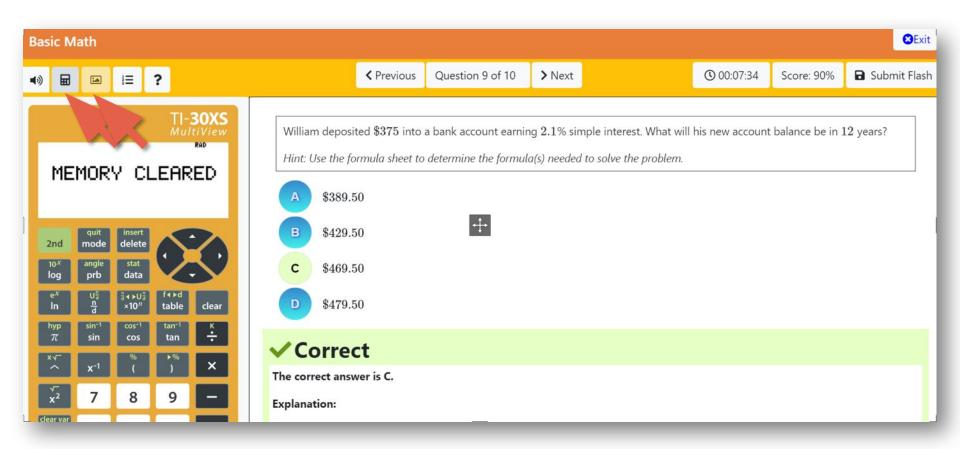
THE STUDENT VIEW OF GED FLASH

GED FLASH QUESTION



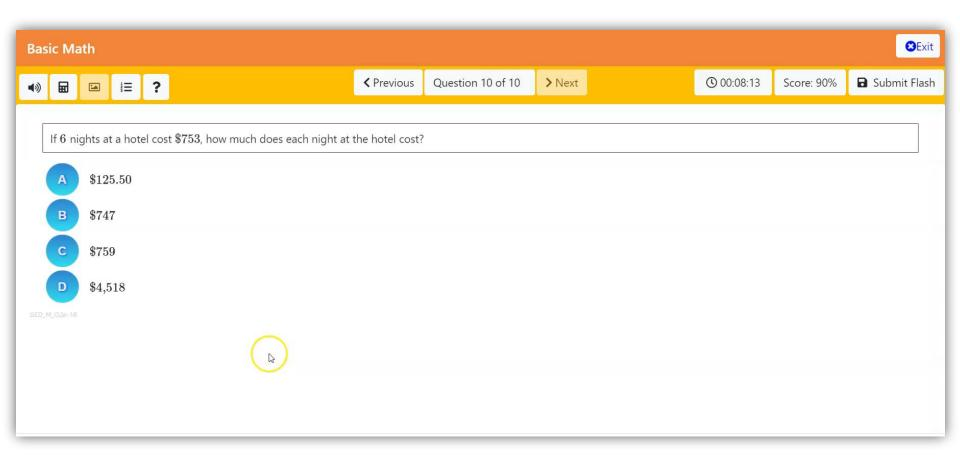


GED FLASH SCREEN



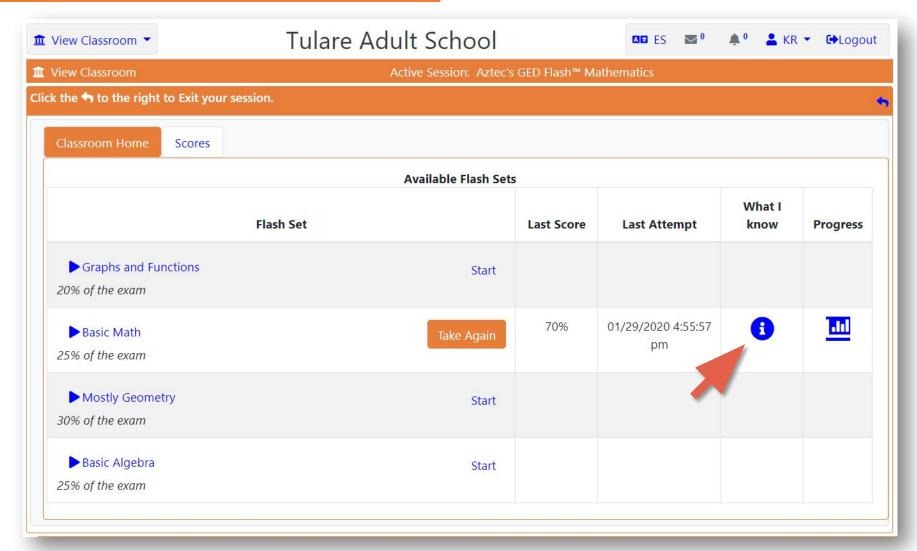


SUBMITTING A COMPLETED SET FOR SCORING





GED FLASH HOME PAGE





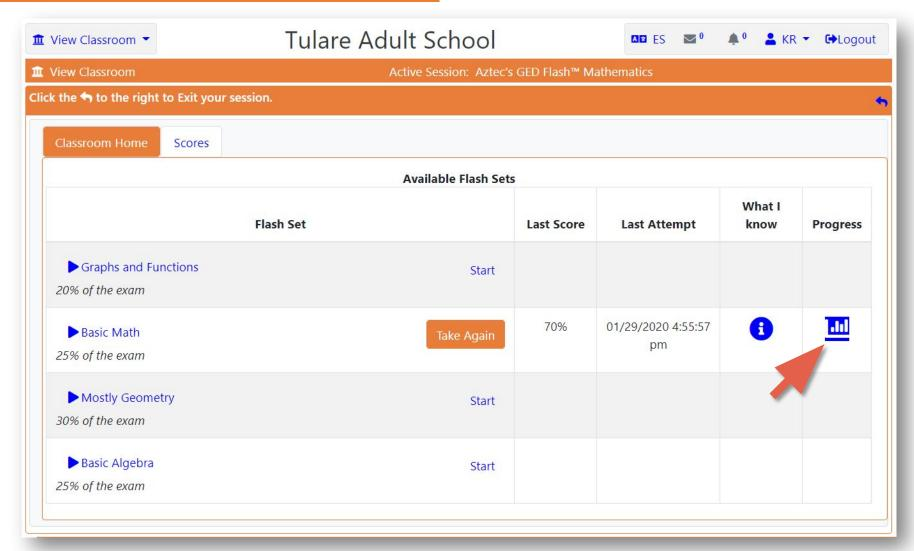
GED FLASH KNOWLEDGE REPORT

Knowledge Report

^ Less	You Know How To					
	Use scale factors to determine the magnitude of a size change. Convert between actual drawings and scale drawings.					
	Solve one-step or multi-step arithmetic, real world problems involving the four operations with rational numbers, including those involving scientific notation.					
	Order fractions and decimals, including on a number line.					
	Compute unit rates. Examples include but are not limited to: unit pricing, constant speed, and persons per square mile, BTUs per cubic foot.					
	Perform computations and write numerical expressions with squares and square roots of positive, rational numbers.					
	Apply number properties involving multiples and factors, such as using the least common multiple, greatest common factor, or distributive property to rewrite numeric expressions.					
	Identify absolute value or a rational number as its distance from 0 on the number line and determine the distance between two rational numbers on the number line, including using the absolute value of their difference.					
^ Less	You Should Try to Improve How You					
	Determine when a numerical expression is undefined.					
	Solve multistep, arithmetic, real-world problems using ratios or proportions including those that require converting units of measure.					
	Solve two-step, arithmetic, real world problems involving percents. Examples include but are not limited to: simple interest, tax, markups and markdowns, gratuities and commissions, percent increase and decrease					

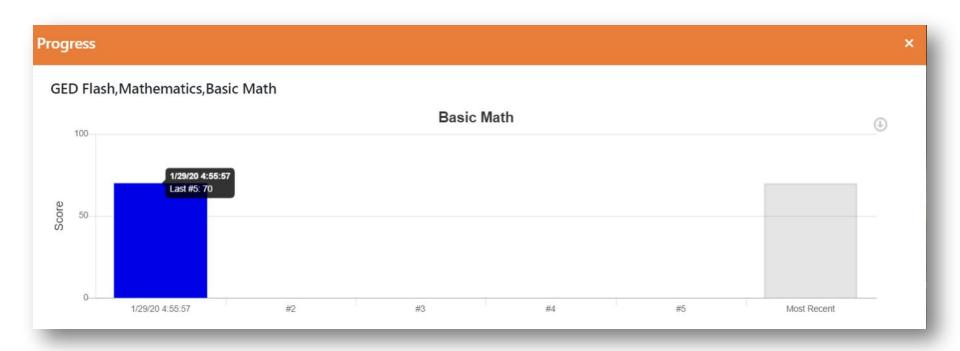


GED FLASH HOME PAGE



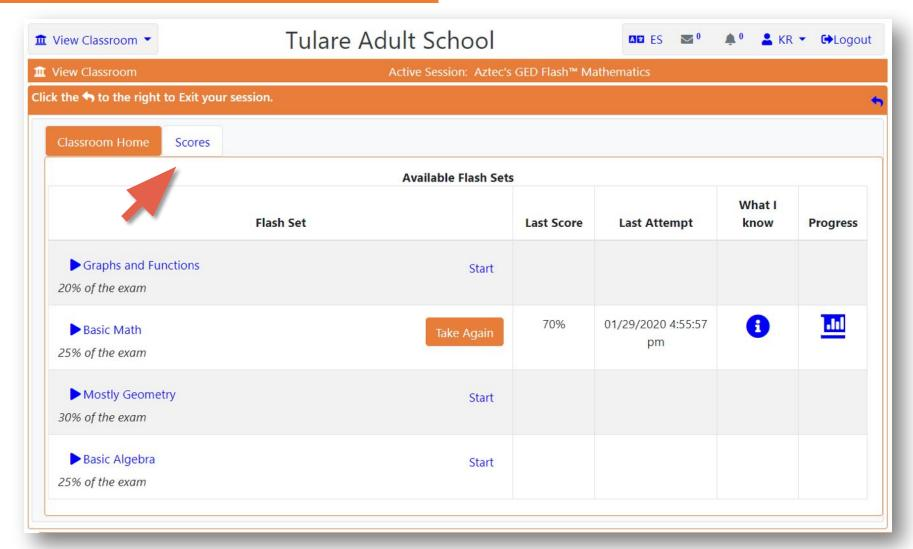


GED FLASH PROGRESS REPORT



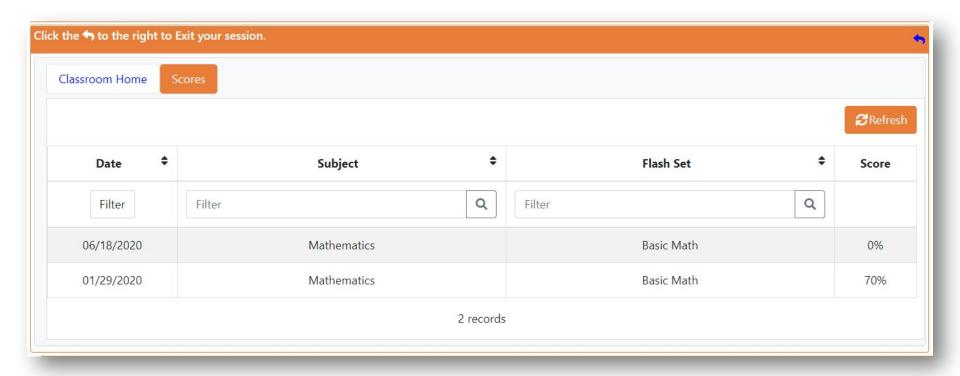


GED FLASH HOME PAGE





GED FLASH SCORES TAB





GED FLASH CHECKLIST

Student Username:	Student Password:			
Instructor's Email:	plus.aztecsoftware.com			

AZTEC'S GED Flash: Language Arts

	Identifying and Creating Arguments	Reading for Meaning	Grammar and Language
Date			
Score			
Date			
Score			
Date			
Score			
Date			
Score			
Date			
Score			
Date			
Score			
Date			
Score			

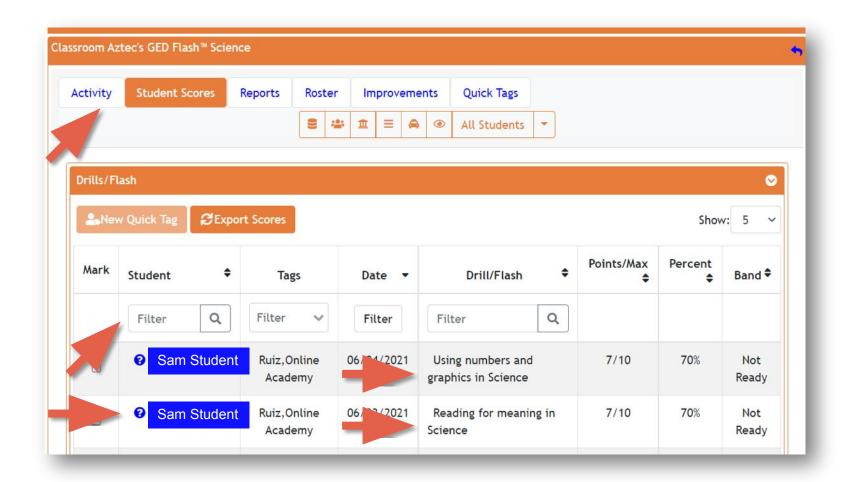




THE ADMINISTRATOR VIEW OF GED FLASH

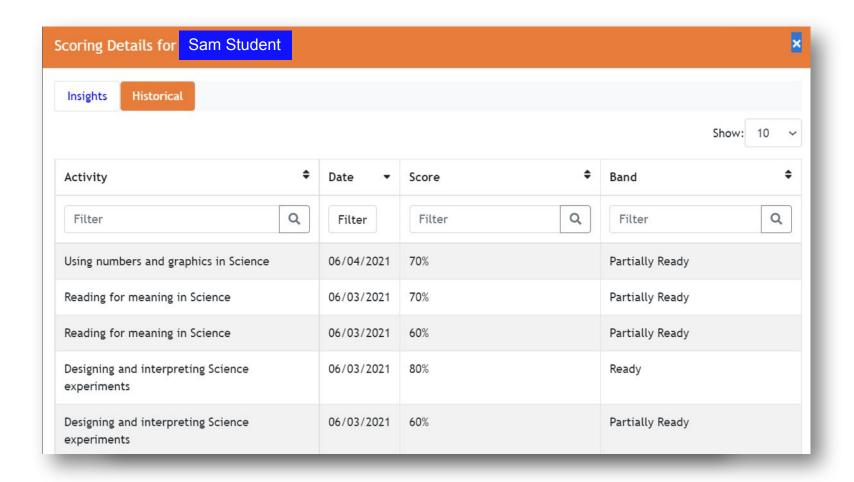
THE ADMINISTRATOR VIEW OF GED FLASH

GED FLASH: STUDENT SCORES



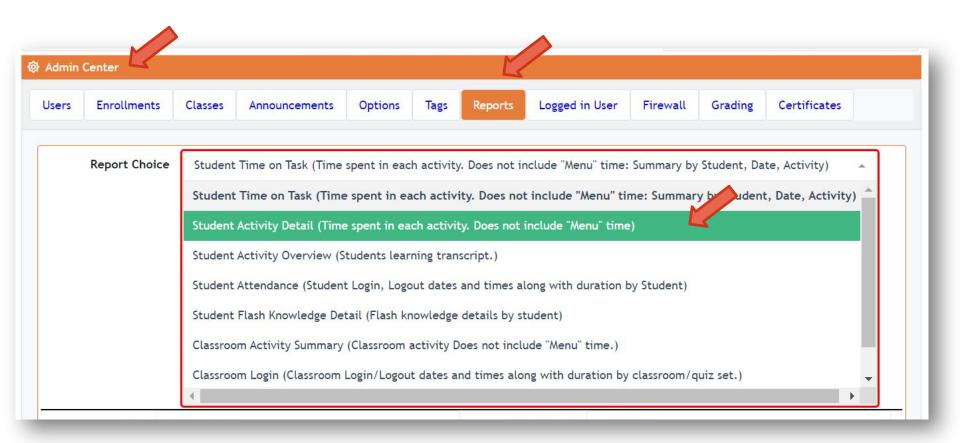


GED FLASH: STUDENT SCORES





SCHOOL REPORTS





STUDENT ACTIVITY DETAIL REPORT – ACTIVE DRILL/QUIZ TIME

ompletion	Classioniii/ Quiz ser	Omy Quiz		Dilli .		Duration	Results			
	Filter Q	Filter	Q	Filter	Q					
/2020 03:12 PM		Aztec's GED Flash™	Aztec's GED Flash™ Mathematics	Graphs and Functions	00:13:51	Scores				
		Mathematics					Started	Ended	Duration	Scor
							09/18/2020 3:12 PM	09/18/2020 3:12 PM	00:00:03	Answe 10 Correc Score:
							09/18/2020 3:17 PM	09/18/2020 3:31 PM	00:13:48	Answe 0 Correc Score:
/2020 01:52	Aztec's GED Flash™ Mathematics Aztec's GED Flash Mathematics	Aztec's GED Flash™	n™ Basic Math	th	00:23:43	Scores				
PM		Mathematics					Started	Ended	Duration	Scor
						01/29/2020 1:52 PM	01/29/2020 1:55 PM	00:03:09	Answe 10 Correc Scor 709	
						06/18/2020 1:36 PM	06/18/2020 1:50 PM	00:14:00	Answe 0 Correc Score:	



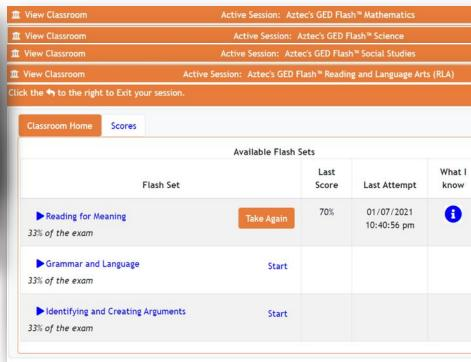


INTRODUCING AZTEC'S GED PLAY

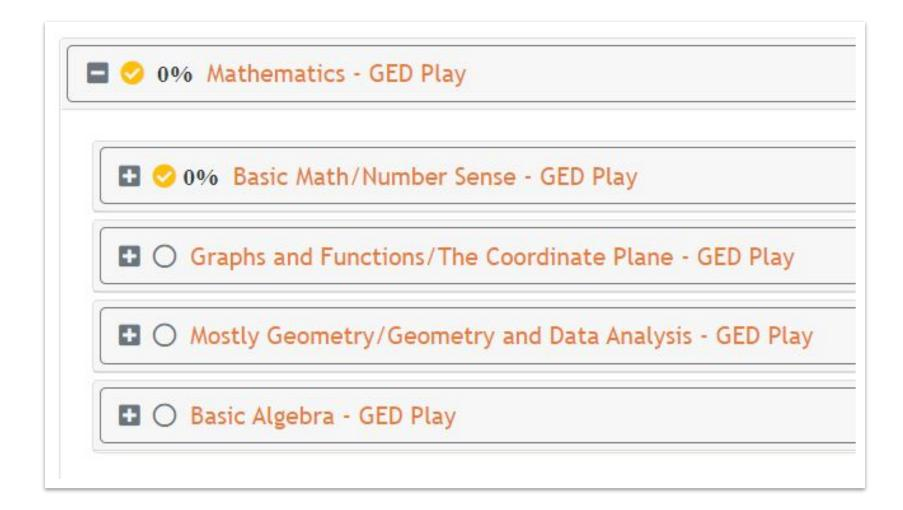
Introducing Aztec's GED Play

GED FLASH CLASSES

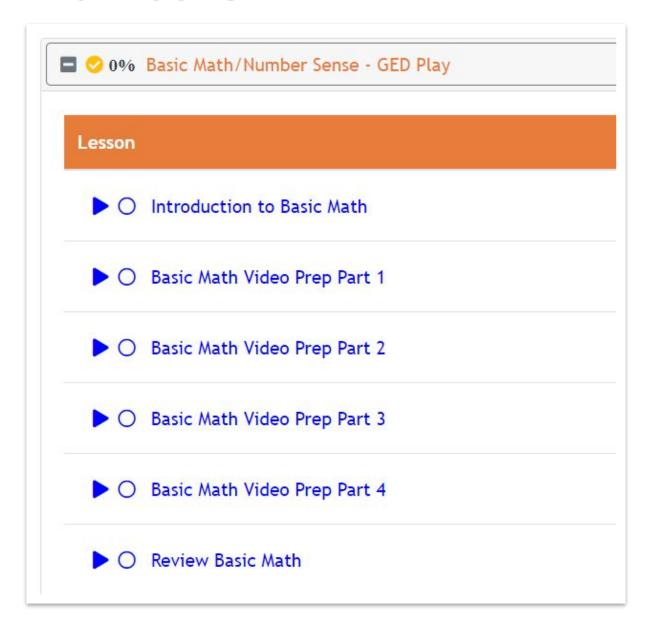




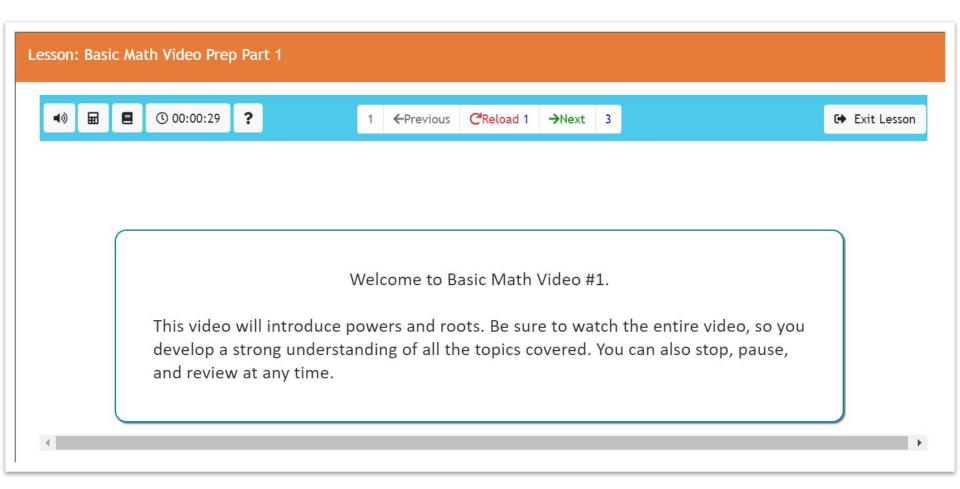






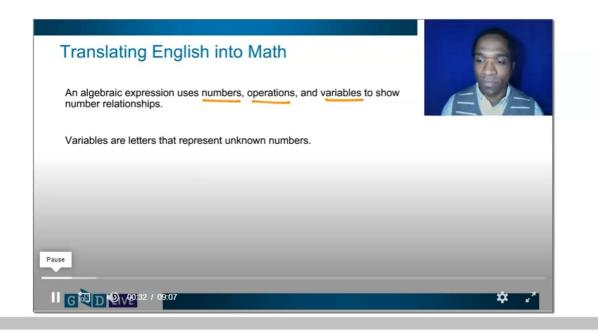








Video #1: Translating English into Math







REVIEW AND FINAL NOTES

REVIEW AND FINAL NOTES

GED FLASH WITH STUDENTS

- Placement in a GED class based on CASAS Reading GOALS scores
- GED Ready Practice test (Social Studies or Math)
 - 145 or lower GED Lessons with Aztec Software or textbooks
 - 150+ GED Flash (and GED Play, as needed)
 - 145-150 GED Flash or Aztec lessons
 - ✓ Complete 5 sub-Set rounds. Review the Knowledge Report.
 - Review skills with the instructor
 - □ Remediation with Aztec lessons
 - □ 5 more sub-Set rounds
 - Complete 5 sub-Set rounds. Review the Knowledge Report.
 - □ 80% Rule

GED PLAY WITH STUDENTS

- Direct Instruction
 - Before Instruction Anticipatory Set (in class or as homework)
 - After Direct Instruction Post-Instruction review (in class or as homework)
- Remote Instruction
 - Anticipatory Set
 - Post-Instruction
 - Gap Filler
 - Review
 - Refresh



WHAT IS AZTEC'S 80% RULE?

 Students must earn 80% or higher on any post-assessment before moving forward to the next activity.



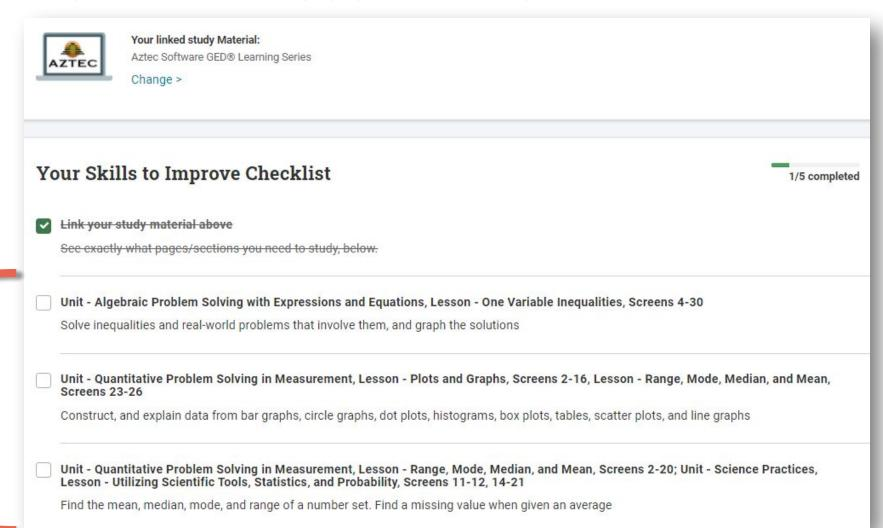
GED FLASH WITH STUDENTS – AFTER 5 ROUNDS

- After 5 Rounds?
 - Move to the next sub-Set (80%+)
 - Review the GED Play Videos and try another set of 5 rounds (60%-80%)
 - Move to Aztec Learning Software (under 60%)



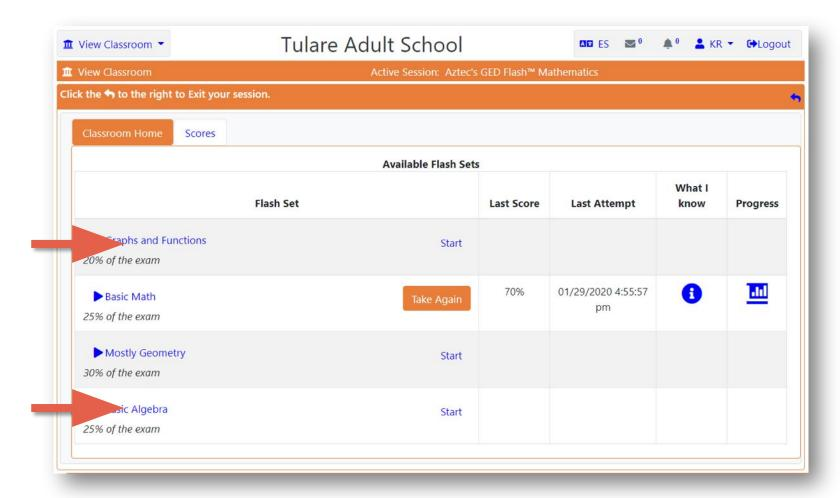


GED FLASH AFTER REVIEWING THE GED READY SCORE REPORT



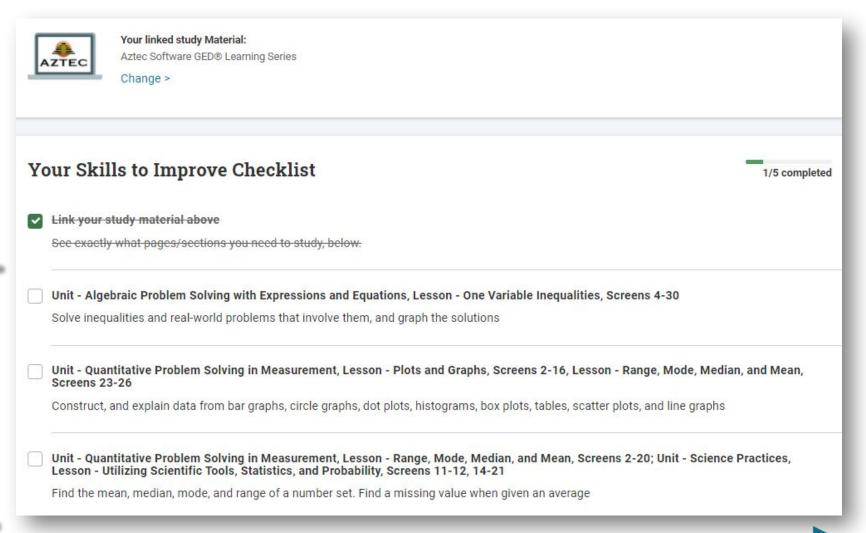


GED FLASH AFTER REVIEWING THE GED READY SCORE REPORT





GED FLASH AFTER REVIEWING THE GED READY SCORE REPORT





What we know





Data Shows: Higher Likelihood of Passing

GED Flash Group	# of Students	Mean GED® Ready Math Test Score	Mean GED® Math Test Score
Low Users (22 questions or less)	8,304	146	146
High Users (91+ questions)	8,406	152	150

Students who practiced frequently with GED Flash scored on average four points higher on their GED test vs. those who rarely used it.



Data Shows: More Practice Means More Correct Answers

GED Flash Group	Mean Percent Correct
Low users (22 or fewer)	43.9%
High users (91 or more)	53.2%

The more students practiced, the more questions they got correct.

Superusers of Flash (340+ questions) answered 90% of questions correctly.

More correct answers also means higher confidence: **79%** of GED Flash users agreed that they felt more confident about taking the GED test after using GED Flash.





FINAL QUESTIONS

FINAL QUESTIONS

Thank you!

Communicate with GED Testing Service® help@ged.com

GED Testing Service – <u>Debi.Faucette@ged.com</u>

Aztec - Support@AztecSoftware.com

